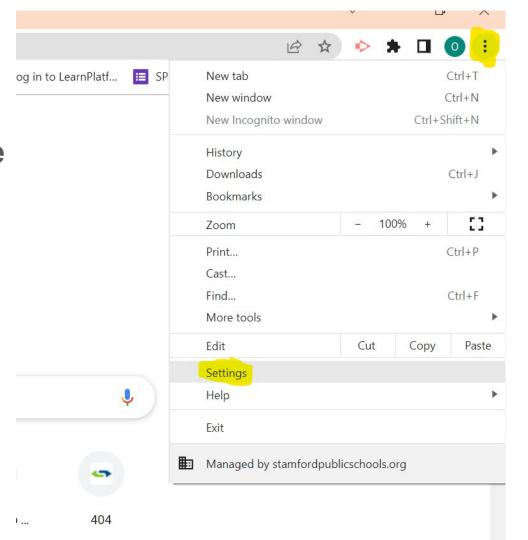
Manual Password Reset for Google

1-Click on three dots in the upper right hand corner2-Click Settings

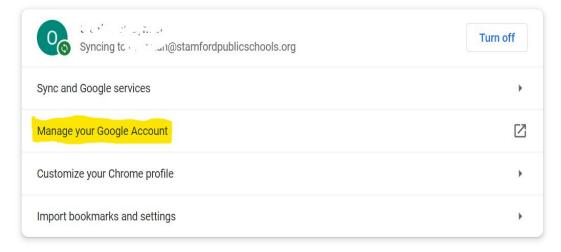


3-Click on Manage your google account

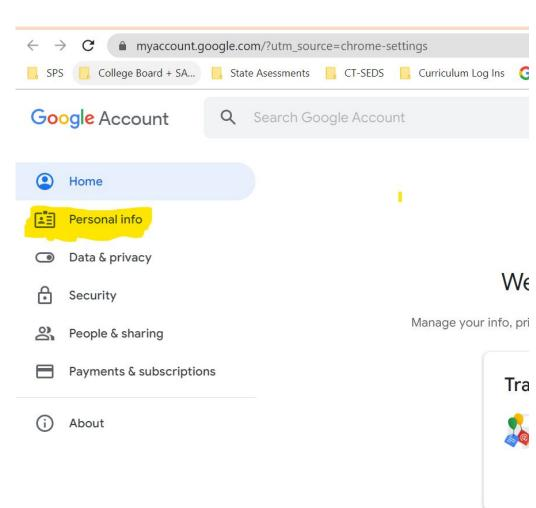
Q Search settings

Your browser is managed by stamfordpublicschools.org

You and Google

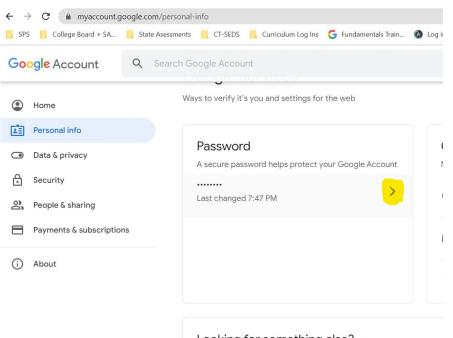


4-Click on Personal Info

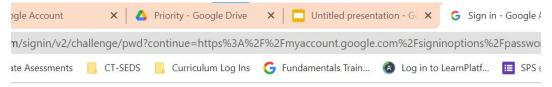


5-Scroll down until you see the password section

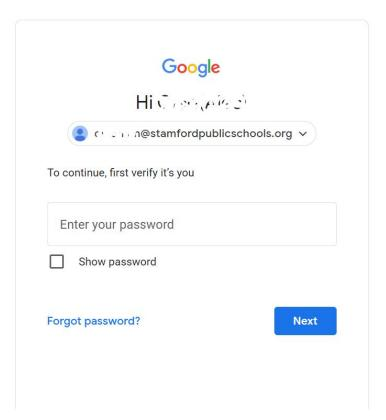
6-Click on Arrow highlighted in yellow



Looking for something else?



7-Re-enter temporary password: Stamford123



8-Choose a new secure password and enter it on both lines

9-Click Change password

← Password

Choose a strong password and don't reuse it for other accounts. Learn more

Changing your password will sign you out on your devices, with some exceptions.

